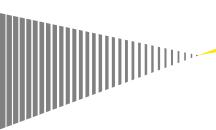
# Romania M&A Barometer 2016



EY's M&A Barometer is a summary and analysis of publicly disclosed information accumulated from reputable databases, such as DealWatch and Zephyr.

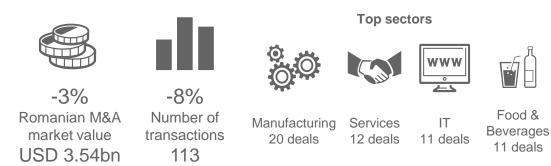
M&A activity and data includes private to private transactions and excludes:

- Acquisitions of minority stakes below 15%
- Majority shareholder further acquisition of minority interest
- Real estate transactions (except when the target and/or buyer was a real estate company or real estate fund)
- Capital market transactions (except for transactions that resulted in a change of control)
- Acquisitions of licenses
- Joint venture agreements
- Greenfield investments
- IPOs
- Privatizations
- Multi country deals (value of these deals was ignored in each country, but the number was counted in)
- Internal reorganizations

# Introduction

In our Mergers & Acquisitions (M&A) Barometer we analyze the prevailing trend in the Romanian transactions, as part of the regional context. Although the businesses under review vary in size, background and economic growth, the market illustrates a slightly lower M&A activity in terms of value when compared to 2015.

## Highlights – 2016



- Largest transaction occurred in Food & Beverages Asahi Group Holdings acquired the SAB Miller's business in Romania and other 4 countries in CEE
- Top 3 countries by number of transactions made in Romania: Germany, France and Poland
- Average deal size of deals over USD 100m: USD 321m
- Average deal size of deals below USD 100m: USD 24m
- Increasing amount of domestic transactions with 41% of all deals compared to 35% in 2015
- Disclosure rate of transaction value or deal size: 39%\*
- \*Applying this disclosure rate we estimated the total transaction value of the M&A market.



## Estimated market value for 2016

The 2016 estimated transaction value in Romania remained somewhat constant at USD 3.54bn compared to 2015, while the number of transactions decreased by 8%.

150

123

Transaction value was disclosed for 44 deals, resulting in a disclosure rate of 39%, similar to 2015.

## **Direction of transactions**

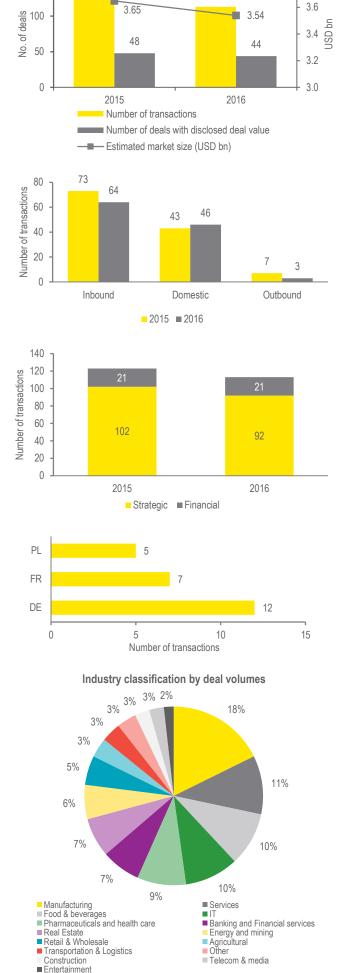
The Romanian transaction market was, in 2016, dominated by inbound transactions with 57% of total number of deals, a slight decrease in number when compared to 2015.

Domestic transactions increased by 7% when compared to 2015 while outbound transactions decreased.

## Buyers profile – Strategic and financial

Deals closed by strategic investors in 2016 represented 81% of total disclosed deals, similar to the 83% share reached in 2015.

The number of financial investors' transactions remained constant in 2016.



3.8

113

## Most active inbound investors

In 2016, out of a total of 64 inbound transactions, the largest number came from the Germany with 12 transactions representing 19% followed by France with 11% and Poland with 8%. In 2015 the most active inbound investors came from the US (7 deals).

### Sector analysis

The Manufacturing sector was the most active industry (by number of transactions), accounting for 20 deals in 2016. It was followed by Services (12 deals) and IT and Food & Beverages (11 deals each).

In terms of value, the largest transactions occurred in the Food & Beverages sector (c. USD 700m), followed by the Energy and mining sector (c. USD 680m).

## Top 10 largest transactions in Romania in 2016

| No. | Target company  | Buyer company                        | Country of target  | Country of<br>buyer | Value<br>USDm |
|-----|---|--------------------------------------|--------------------|---------------------|---------------|
| 1   | SAB Miller's business in Czech<br>Republic, Slovak Republic, Poland,<br>Hungary and Romania | Asahi Group Holdings                 | RO, CZ, SK, PL, HU | JPN                 | 700*          |
| 2   | KMG International N.V (51% stake)   | CEFC China Energy<br>Company Limited | RO, NE, MD, BG, FR | CN                  | 680*          |
| 3   | S.C. Profi Rom Food S.R.L.  | Mid Europa Partners LLP              | RO                 | UK                  | 564           |
| 4   | E.ON Distributie Romania (30% stake)  | Allianz Capital Partners<br>GmbH     | RO                 | DE                  | 286           |
| 5   | Shopping City Sibiu   | NEPI                                 | RO                 | ZA                  | 112           |
| 6   | Albalact SA   | Groupe Lactalis S.A.                 | RO                 | FR                  | 98            |
| 7   | Stirom S.A. (85.6% stake)   | BA Vidro S.A.                        | RO                 | PT                  | 85            |
| 8   | S.C. ASTRA RAIL Industries S.R.L.   | Wagony Swidnica S. A.                | RO                 | PL                  | 66            |
| 9   | McDonald's Romania S.R.L.   | Premier Capital S.r.l.               | RO                 | RO                  | 65            |
| 10  | Green Group (75% stake)   | Abris Capital Partners               | RO                 | PL                  | 57            |

\*Note: as the transaction value was not publicly disclosed, an estimation from specialized sources in the market was used

### **Our dedicated Corporate Finance team**

Our dedicated Corporate Finance team offers all services covering deal advisory, from Buy-side and Sell-side M&A to Capital and Debt advisory. We are working closely with our customers and advise them on strategic decisions (disposals, acquisitions, finance raise) from inception until completion, undertaking the management of the entire transaction process and covering a full range of professional services (i.e. due diligence, valuation, business modeling, transaction support, transaction structuring, financial advisory).

#### Contact

Florin Vasilică Partner, CSE Capital & Debt Advisory Leader Tel: +40 21 402 4000 Fax: +40 21 310 7123 Mobile: +40 725 354 997 Mail: florin.vasilica@ro.ey.com

## Florența Bîrhală

M&A Manager, Transaction Advisory Services Tel: +40 21 402 4000 Fax: +40 21 310 7123 Mobile: +40 735 312 071 Mail: florenta.birhala@ro.ey.com

Source: DealWatch, Zephyr and EY analysis

#### ΕY

Assurance | Tax | Transactions | Advisory

#### About EY

EY is a global leader in assurance, tax, transaction and advisory services. The insights and quality services we deliver help build trust and confidence in the capital markets and in economies the world over. We develop outstanding leaders who team to deliver on our promises to all of our stakeholders. In so doing, we play a critical role in building a better working world for our people, for our clients and for our communities. EY refers to the global organization and may refer to one or more of the member firms of Ernst & Young Global Limited, each of which is a separate legal entity. Ernst & Young Global Limited, a UK company limited by guarantee, does not provide services to clients. For more information about our organization, please visit ey.com.

This publication contains information in summary from and is therefore intended for general guidance only. It is not intended to be a substitute for detailed research or the exercise of professional judgment. Neither EYGM Limited nor any other member of the global Ernst & Young organization can accept any responsibility for loss occasioned to any person acting or refraining from action as a result of any material in this publication. On any specific matter, reference should be made to the appropriate advisor.

http://www.ey.com/RO/en/Home

The Romanian firm Ernst & Young SRL is a limited liability company registered in Romania and is a member firm of Ernst & Young Global Limited.

Ernst & Young SRL Bucharest Tower Center, 22nd Floor, 15-17 Ion Mihalache Blvd., Sector 1, 011171 Bucharest, Romania

© Ernst & Young SRL 2017 Published in Romania. All Rights Reserved.